# REVEAL FORCHURCH

spiritual life survey

## REVEAL Survey Executive Summary

One Life Church 3 Campus Aggregate 2017-08-13

## Table of Contents

#### **Overall Findings**

Understanding Your Report	3
Demographics, Tenure and Response Rate	4 - 5
Your Spiritual Vitality Index	6
Your Primary and "Shadow" Archetype	7-8
Your Spiritual Continuum	9

#### Spiritual Growth Catalysts

Summary	10
Your Beliefs	11
Your Spiritual Practices	12
Your Faith in Action	13

#### Best Practices, Church Activities & Satisfaction

Summary	14
Your Five Best Practices	15-17
Your Church Activites	18
Overall Satisfaction and Barriers to Growth	19
Top Five Priorities for the Dissatisfied	20
Next Steps	21

## Understanding Your Report

#### Two Important Notes:

#### **RISE** Connection

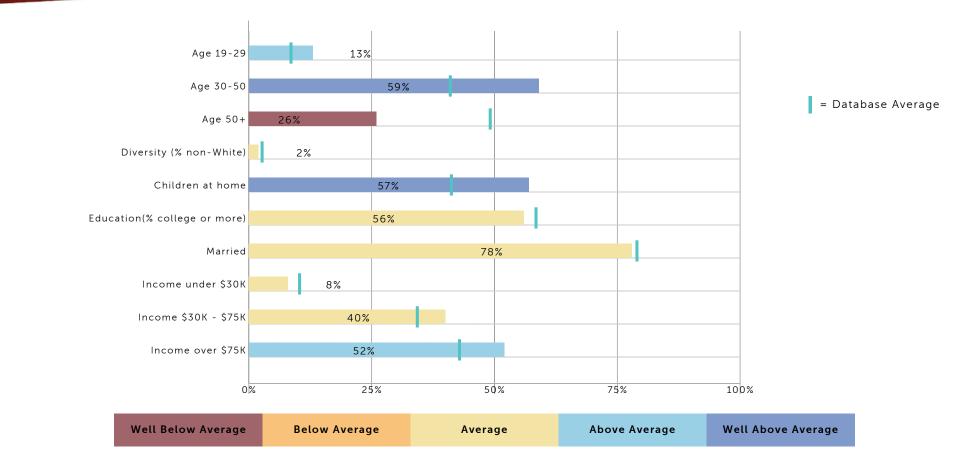
Page numbers from the latest REVEAL book, **RISE: Bold Strategies to Transform Your Church**, will be referenced throughout your report for in-depth explanations of the topics being covered.

#### **Color-Coding Comparisons**

Your survey results are compared against 1500+ churches that have taken the survey since 2008. To help you understand the comparisons, a color-coded format is used:

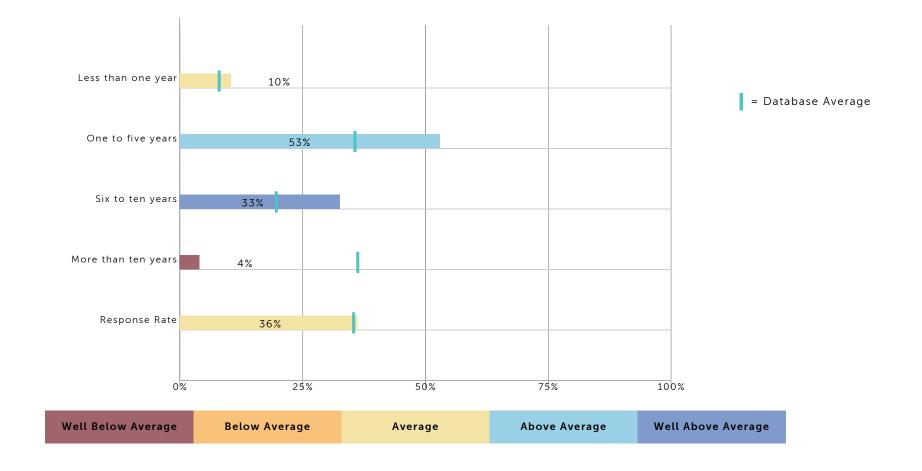
Well Below Average	Below Average	Average	Above Average	Well Above Average
Bottom 10% of Churches	Bottom 25% of Churches	Middle 50% of Churches	Top 25% of Churches	Top 10% of Churches

## One Life Church 3 Campus Aggregate's Demographics



4

## One Life Church 3 Campus Aggregate's Tenure and Response Rate



5

#### One Life Church 3 Campus Aggregate's Spiritual Vitality Index

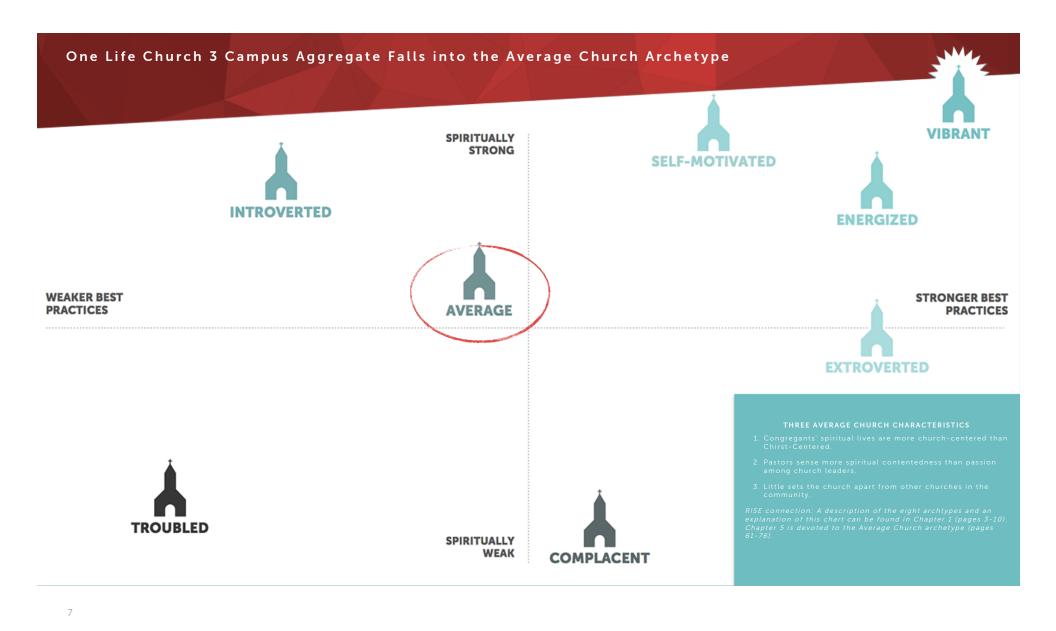


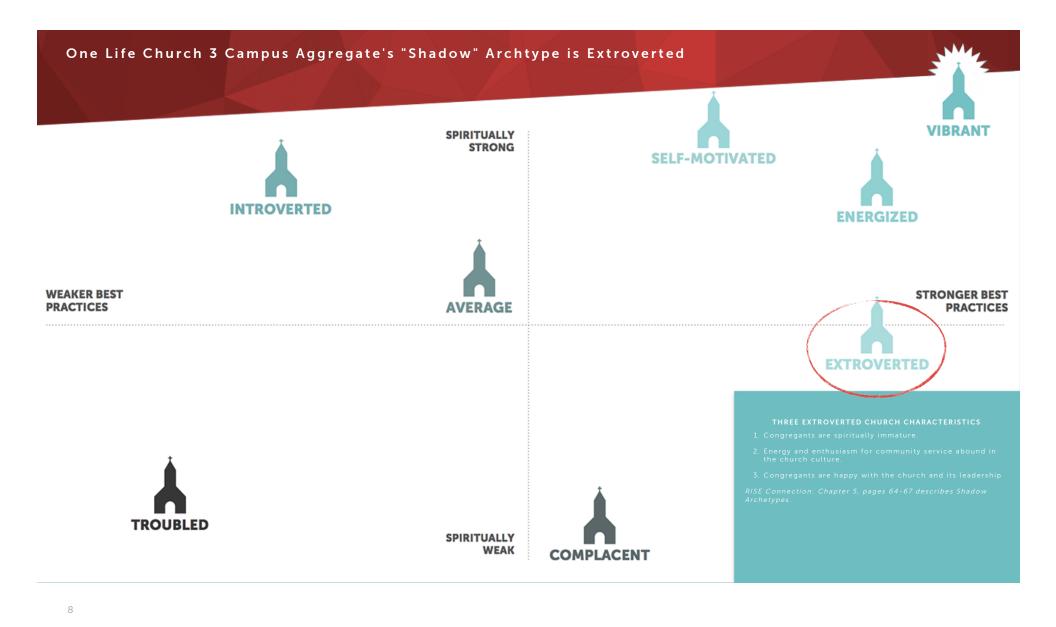
RISE connection: You can find a description of the Spiritual Vitality Index in Chapter 1, pages 6-8.

Well Below Average	Below Average	Average	Above Average	Well Above Average

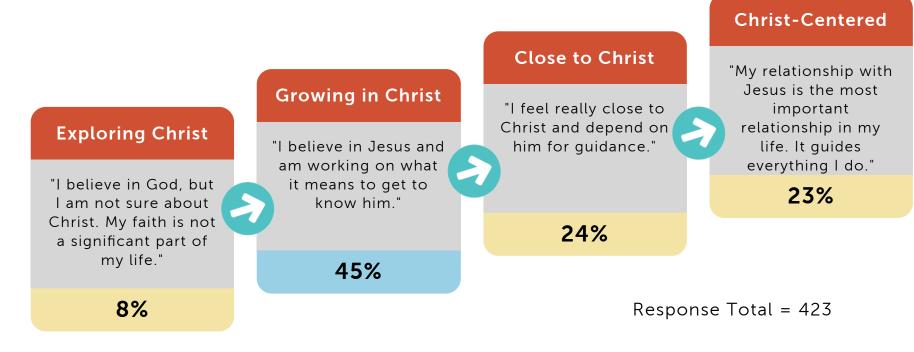
← Previous

6





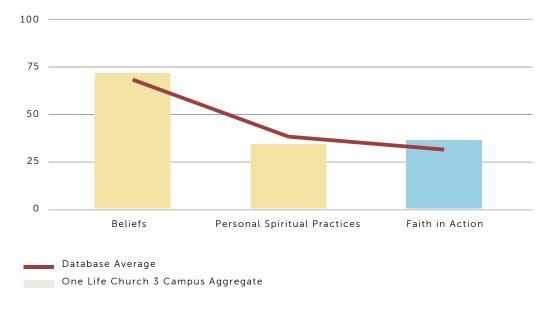
#### One Life Church 3 Campus Aggregate's Spiritual Continuum



#### RISE connection: Chapter 1, pages 3-6, describes the four segments of the Spiritual Continuum.

Well Below Average	Below Average	Average	Above Average	Well Above Average
--------------------	---------------	---------	---------------	--------------------

## One Life Church 3 Campus Aggregate's Spiritual Growth Catalysts

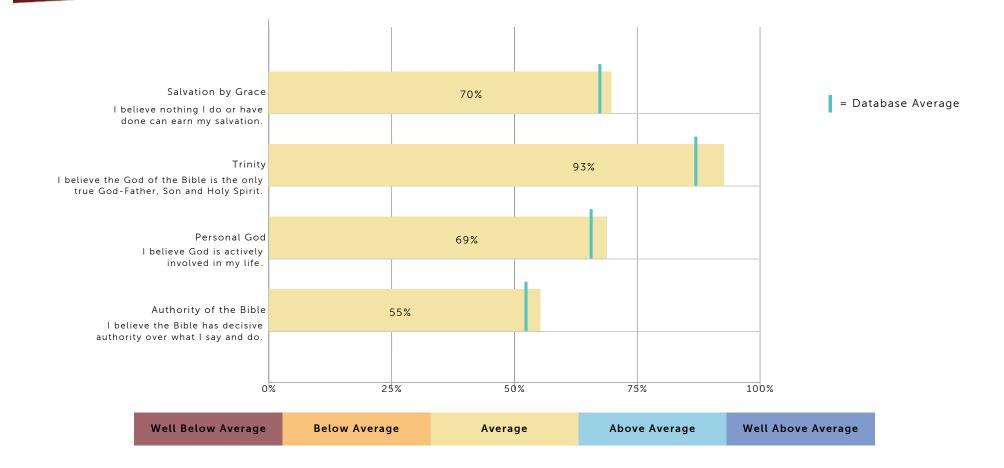


\*Scale 0-100 Measures to What Extent Your Congregation Demonstrates These Spiritual Growth Catalysts

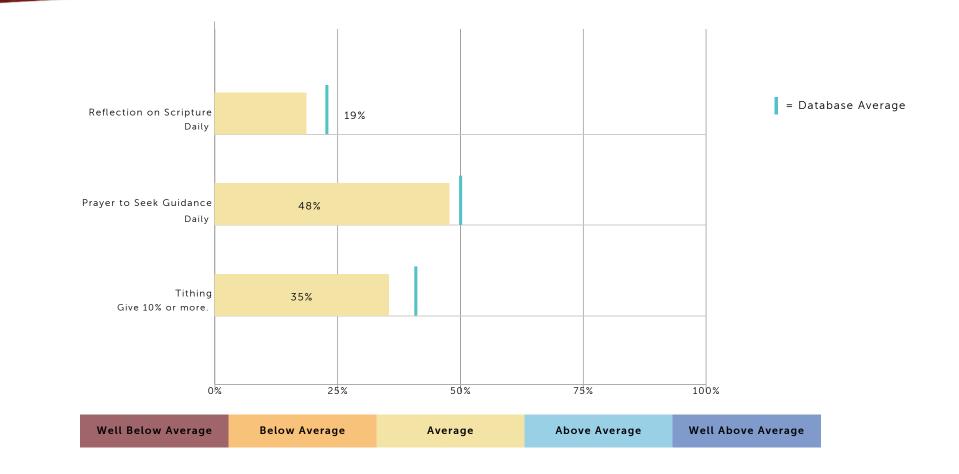
RISE connection: Chapter 1, pages 3-6, describes these three core groups of spiritual catalysts.

	Well Below Average	Below Average	Average	Above Average	Well Above Average	
--	--------------------	---------------	---------	---------------	--------------------	--

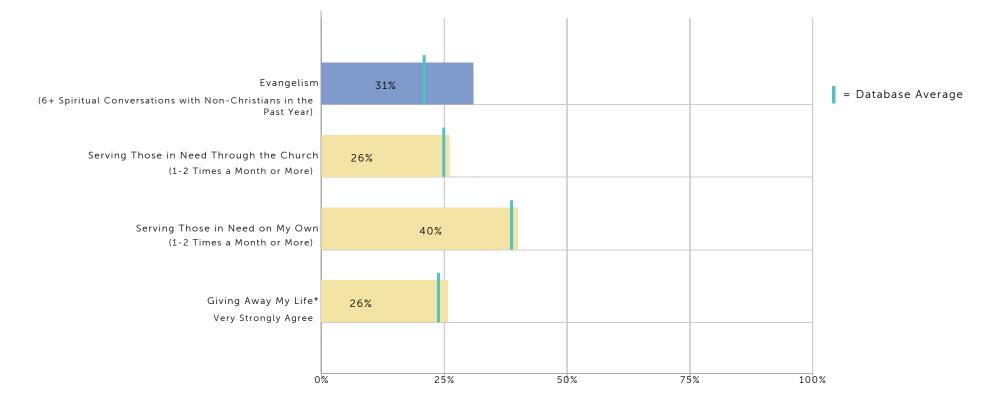
## One Life Church 3 Campus Aggregate's Beliefs



## One Life Church 3 Campus Aggregate's Personal Spiritual Practices



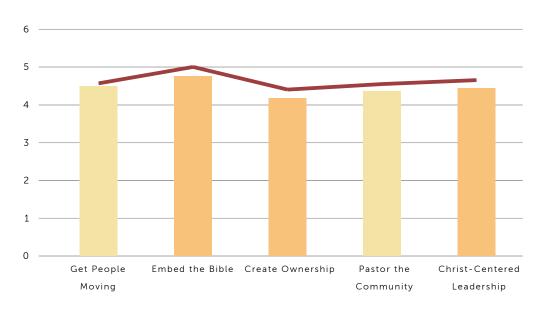
## One Life Church 3 Campus Aggregate's Faith-in-Action



#### 'Giving Away My Life' is a measure related to sacrifice; it reflects a congregation's willingness to 'risk everything that's important in my life for Jesus Christ.'

	Well Below Average	Below Average	Average	Above Average	Well Above Average
13					

#### One Life Church 3 Campus Aggregate's Best Practices

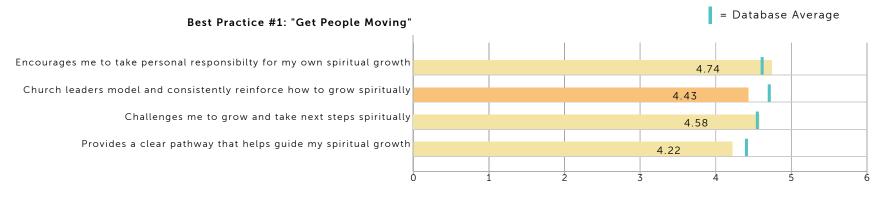


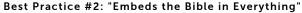
Database Average One Life Church 3 Campus Aggregate

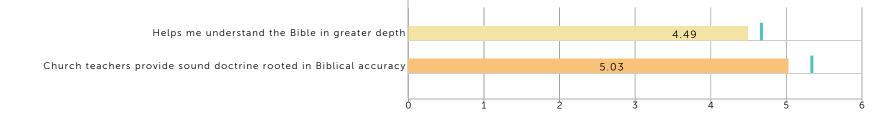
#### RISE connection: Chapter 1, pages 6-8, describes these five Best Practices.

	Well Below Average	Below Average	Average	Above Average	Well Above Average
--	--------------------	---------------	---------	---------------	--------------------

#### Does One Life Church 3 Campus Aggregate "Get People Moving" and "Embed the Bible"?



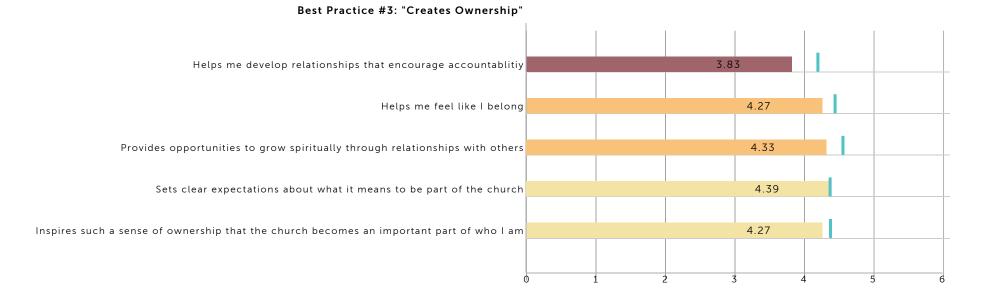




	Well Below Average	Below Average	Average	Above Average	Well Above Average
--	--------------------	---------------	---------	---------------	--------------------

1=Disagree; 6=Very Strongly Agree

## Does One Life Church 3 Campus Aggregate "Create Ownership"?



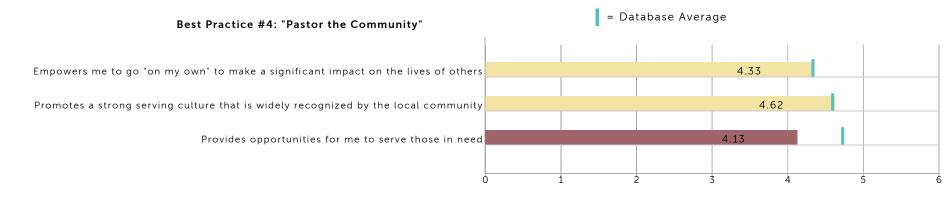
= Database Average

Well Below Average	Below Average	Average	Above Average	Well Above Average

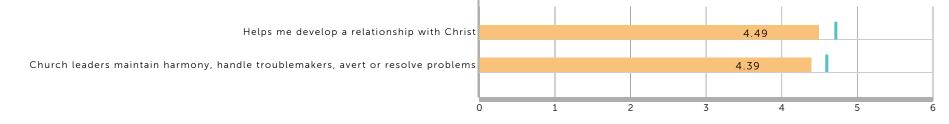
1=Disagree; 6=Very Strongly Agree

16

## Does One Life Church 3 Campus Aggregate "Pastor the Community" and Demonstrate "Christ-Centered Leadership"?



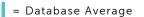
#### Best Practice #5: "Christ-Centered Leadership"

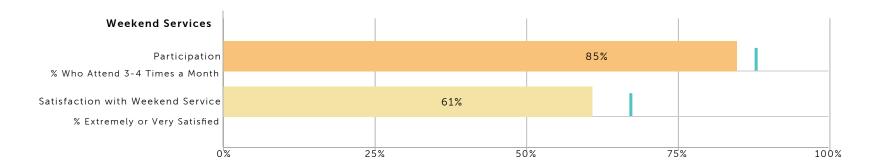


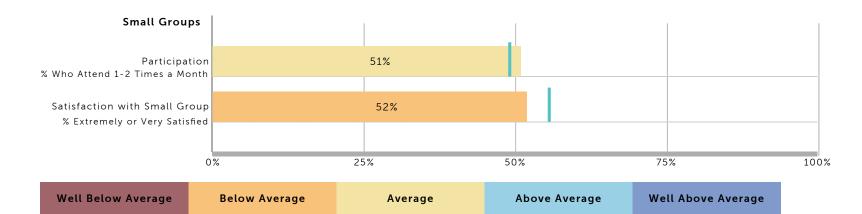
Well Below Average	Below Average	Average	Above Average	Well Above Average
--------------------	---------------	---------	---------------	--------------------

1=Disagree; 6=Very Strongly Agree

## One Life Church 3 Campus Aggregate's Church Activities



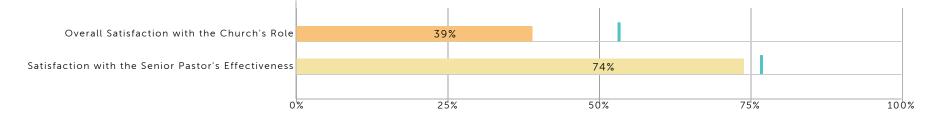




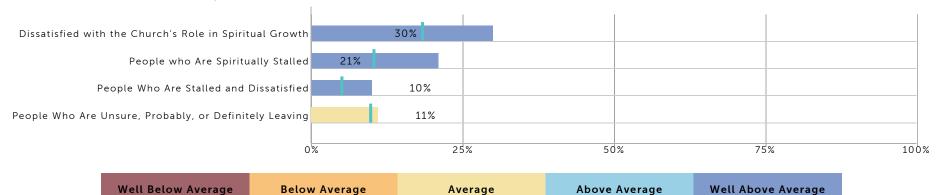
#### One Life Church 3 Campus Aggregate's Overall Satisfaction and Barriers to Growth

= Database Average

#### Satisfaction with the Church and Senior Pastor



**Barriers to Spiritual Growth** 



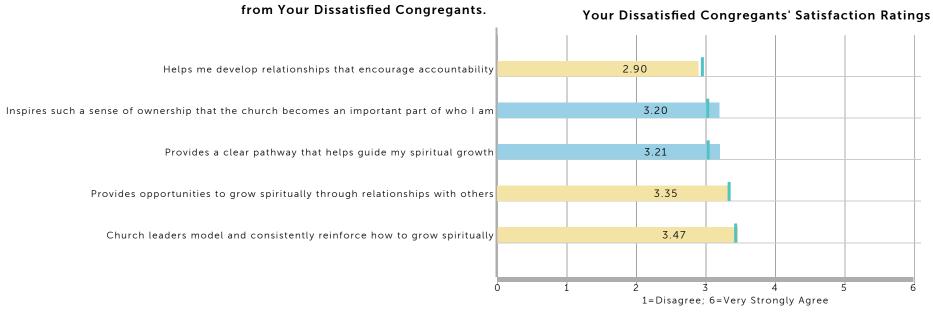
% Dissatisfied, Somewhat Dissatisfied, or Somewhat Satisfied)

19

These Five Benefits Received the Lowest Satisfaction Ratings from Your Dissatisfied Congregants.

These Five Church Benefits Received the Lowest Satisfaction Ratings

= Database Average



#### ← Previous

 Well Below Average
 Average
 Above Average
 Well Above Average

Next →

20

