REVEAL FORCHURCH

spiritual life survey

REVEAL Survey Executive Summary

One Life Church 2011-09-10

Table of Contents

Overall Findings

Understanding Your Report	3
Demographics, Tenure and Response Rate	4 - 5
Your Spiritual Vitality Index	6
Your Primary and "Shadow" Archetype	7-8
Your Spiritual Continuum	9

Spiritual Growth Catalysts

Summary	10
Your Beliefs	11
Your Spiritual Practices	12
Your Faith in Action	13

Best Practices, Church Activities & Satisfaction

Summary	14
Your Five Best Practices	15-17
Your Church Activites	18
Overall Satisfaction and Barriers to Growth	19
Top Five Priorities for the Dissatisfied	20
Next Steps	21

Understanding Your Report

Two Important Notes:

RISE Connection

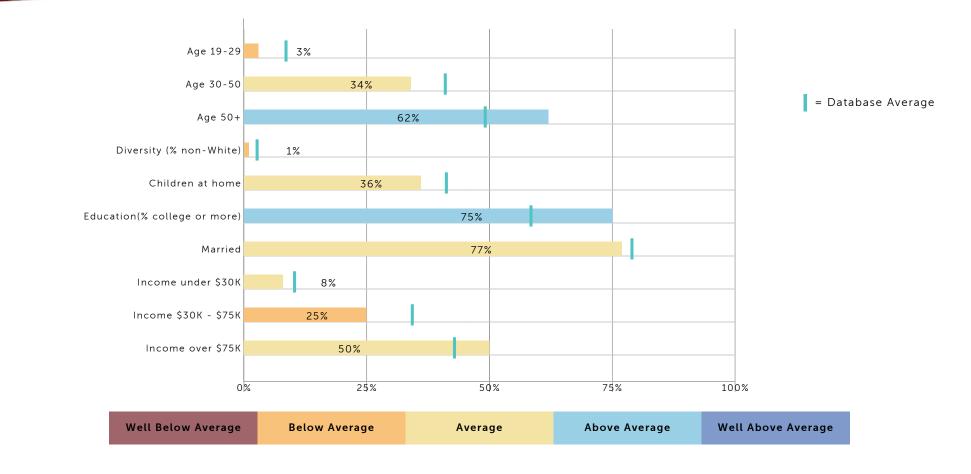
Page numbers from the latest REVEAL book, **RISE: Bold Strategies to Transform Your Church**, will be referenced throughout your report for in-depth explanations of the topics being covered.

Color-Coding Comparisons

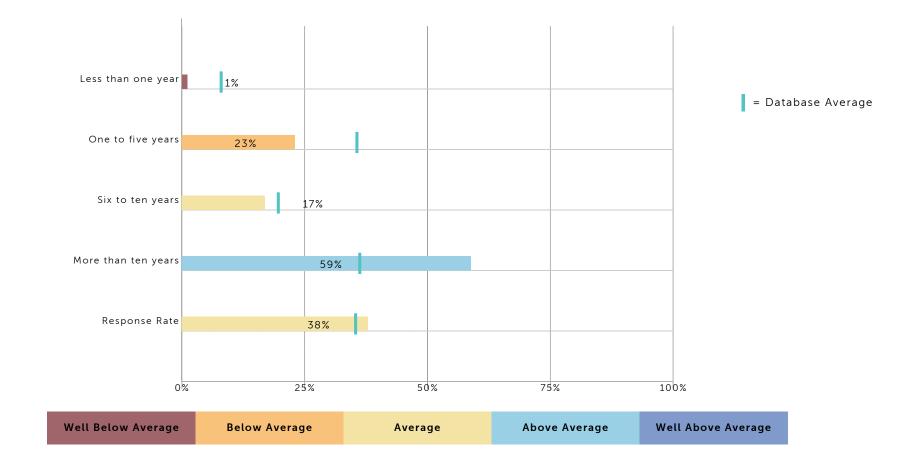
Your survey results are compared against 1500+ churches that have taken the survey since 2008. To help you understand the comparisons, a color-coded format is used:

Well Below Average	Below Average	Average	Above Average	Well Above Average
Bottom 10% of Churches	Bottom 25% of Churches	Middle 50% of Churches	Top 25% of Churches	Top 10% of Churches

One Life Church's Demographics




One Life Church's Tenure and Response Rate



5

One Life Church's Spiritual Vitality Index



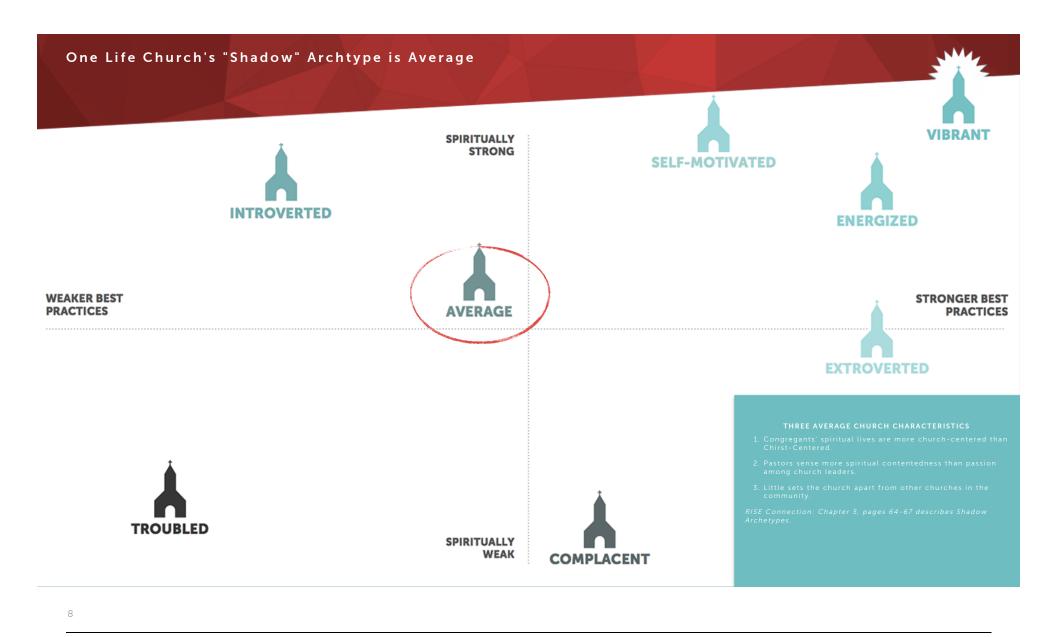
RISE connection: You can find a description of the Spiritual Vitality Index in Chapter 1, pages 6-8.

Well Below Average	Below Average	Average	Above Average	Well Above Average

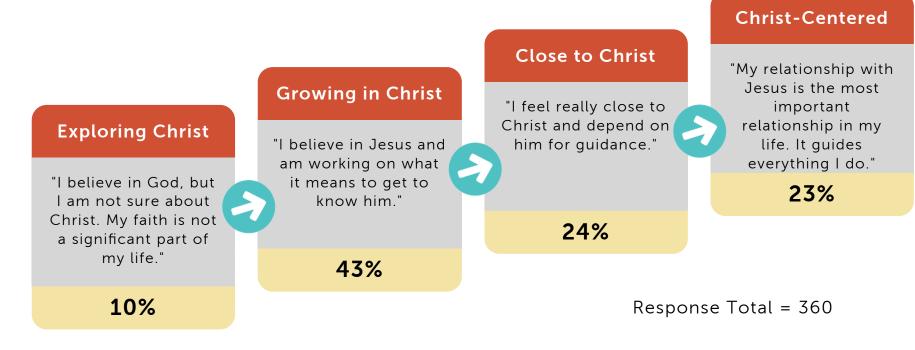
← Previous

6





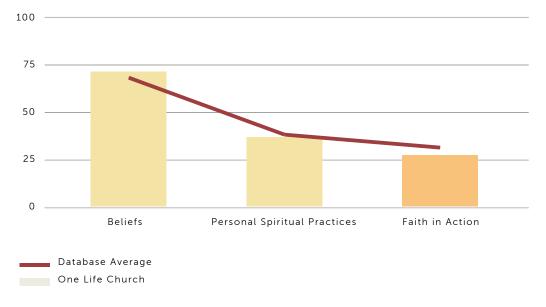
One Life Church's Spiritual Continuum



RISE connection: Chapter 1, pages 3-6, describes the four segments of the Spiritual Continuum.

Well Below Average	Below Average	Average	Above Average	Well Above Average
--------------------	---------------	---------	---------------	--------------------

One Life Church's Spiritual Growth Catalysts

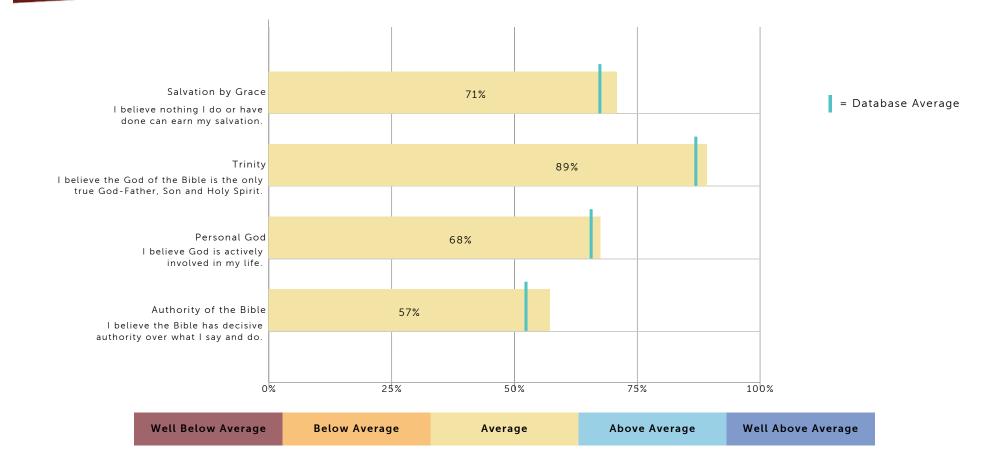


*Scale 0-100 Measures to What Extent Your Congregation Demonstrates These Spiritual Growth Catalysts

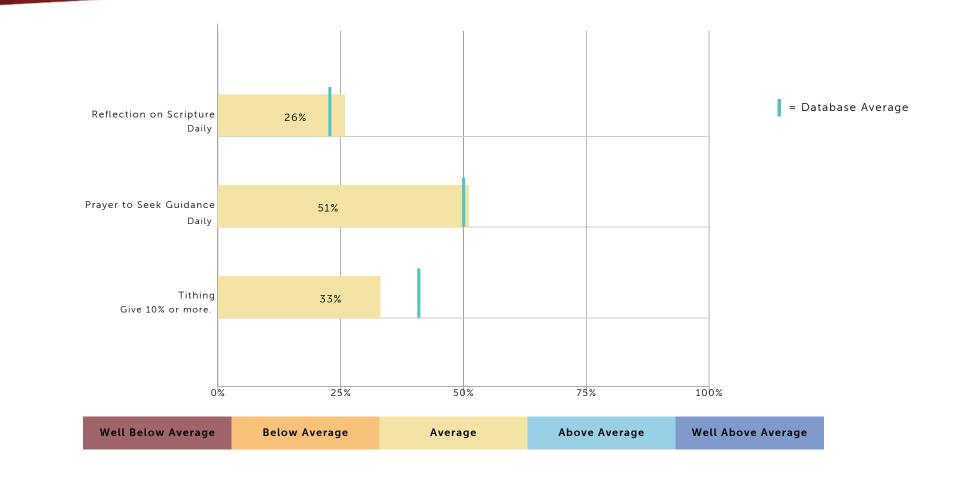
RISE connection: Chapter 1, pages 3-6, describes these three core groups of spiritual catalysts.

	Well Below Average	Below Average	Average	Above Average	Well Above Average	
--	--------------------	---------------	---------	---------------	--------------------	--

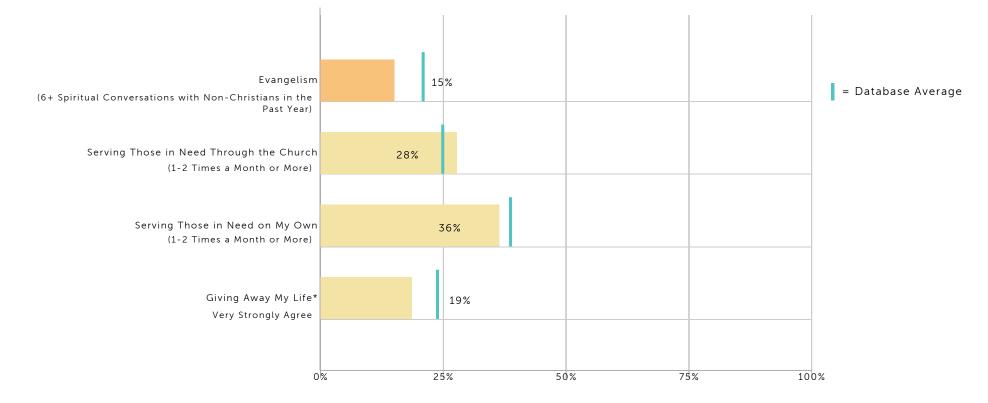
One Life Church's Beliefs



One Life Church's Personal Spiritual Practices



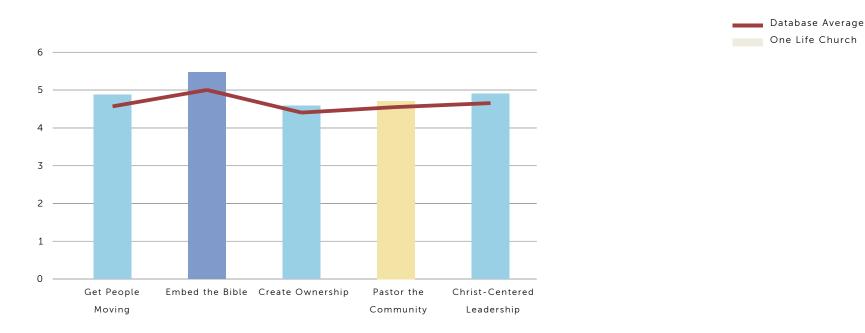
One Life Church's Faith-in-Action



'Giving Away My Life' is a measure related to sacrifice; it reflects a congregation's willingness to 'risk everything that's important in my life for Jesus Christ.'

	Well Below Average	Below Average	Average	Above Average	Well Above Average
13					

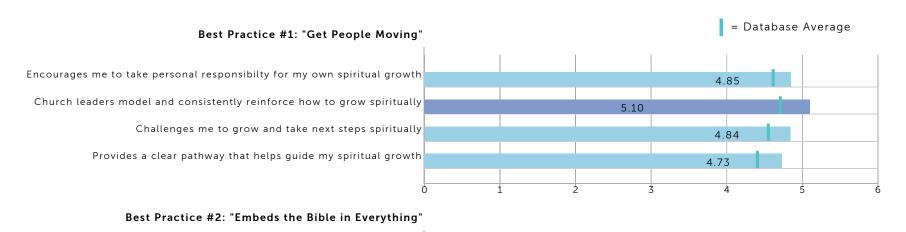
One Life Church's Best Practices

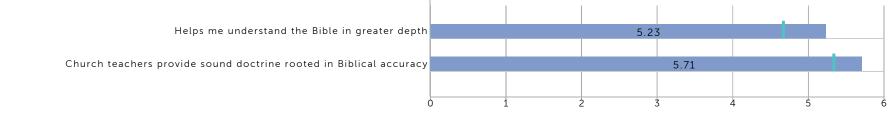


RISE connection: Chapter 1, pages 6-8, describes these five Best Practices.

Well Below Average Average Above Average Well Above Average

Does One Life Church "Get People Moving" and "Embed the Bible"?

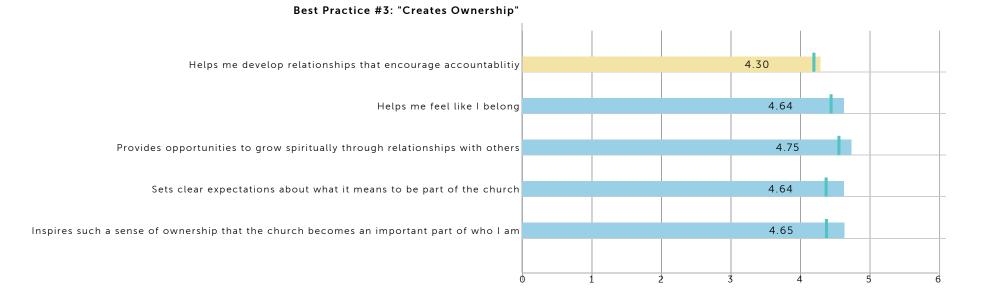




Well Below Average Average Above Average Well Above Average

1=Disagree; 6=Very Strongly Agree

Does One Life Church "Create Ownership"?

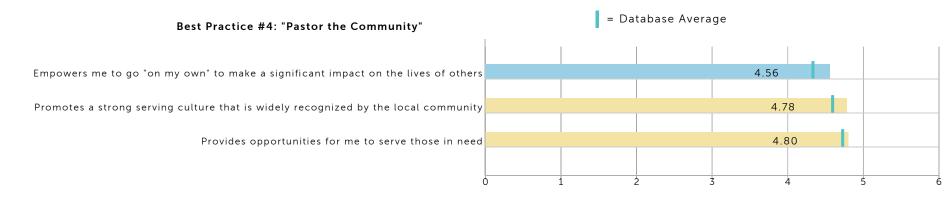


= Database Average

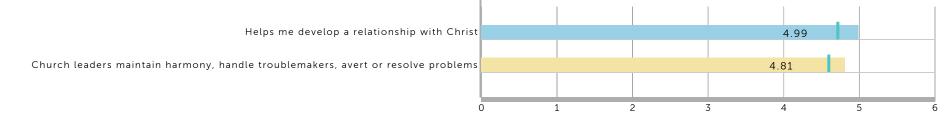
Well Below Average	Below Average	Average	Above Average	Well Above Average	

1=Disagree; 6=Very Strongly Agree

Does One Life Church "Pastor the Community" and Demonstrate "Christ-Centered Leadership"?



Best Practice #5: "Christ-Centered Leadership"

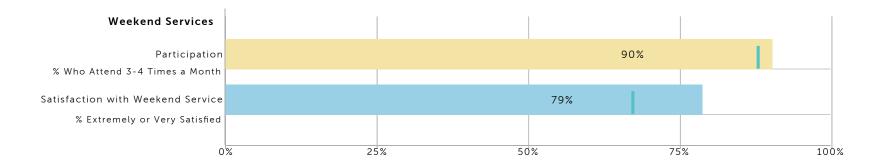


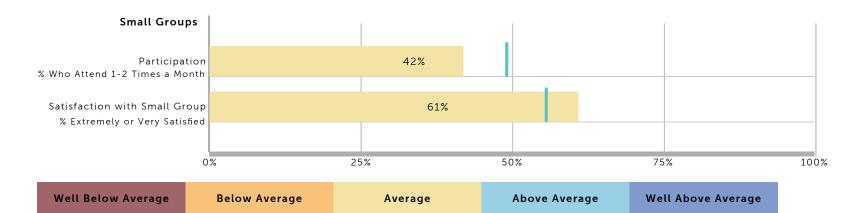
Well Below Average Average Above Average	Well Above Average
--	--------------------

1=Disagree; 6=Very Strongly Agree

One Life Church's Church Activities

= Database Average

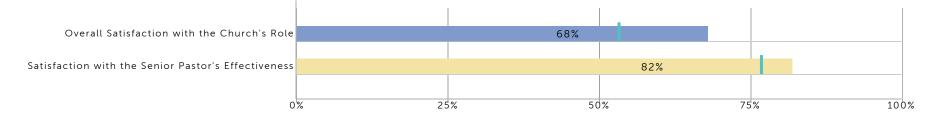




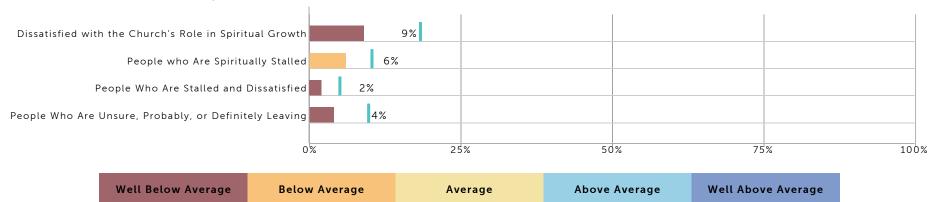
One Life Church's Overall Satisfaction and Barriers to Growth

= Database Average

Satisfaction with the Church and Senior Pastor



Barriers to Spiritual Growth

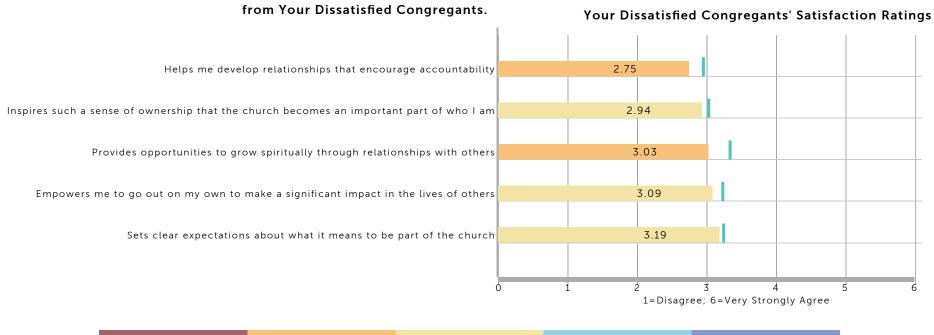


% Dissatisfied, Somewhat Dissatisfied, or Somewhat Satisfied)

These Five Benefits Received the Lowest Satisfaction Ratings from Your Dissatisfied Congregants.

These Five Church Benefits Received the Lowest Satisfaction Ratings

= Database Average



Well Below Average	Below Average	Average	Above Average	Well Above Average

20

